



Purity

and

Profits

from

Solvent

Recycling



Why Reayele?



LS Series **Solvent Recovery Systems**

Profitability is measured in many ways. Looking toward the future of your business is as important as having an environment in which to do business.

Finish Thompson saw this many years ago when we produced our first solvent recovery system, reducing environmental risks while increasing profitability.

Reduce hazardous waste ...

Solvents are a leading source of hazardous waste and major contributors to air and water pollution. Federal regulations, such as the Resource Conservation and Recovery Act, and state and local regulations mandate treatment and disposal of hazardous solvent waste. LS Series on-site solvent recyclers reduce the accumulation of this hazardous waste and the associated environmental and liability risks.

and increase profit!

In addition to reducing environmental risks, the LS Series has a high return on investment. Recycling used solvents recoups the expense of new solvents and eliminates costly outside transportation and disposal services. Don't let someone haul your money away! Clean solvent for as low as 10-15 cents/gallon.

Benefits





www.finishthompson.com

LS Series recyclers...

| • Return a 99 ⁺ % pure, reusable solvent | Are used in applications such as: | Commonly recycle: |
|--|---|--|
| • Reduce solvent-based waste | • Wash-up paint lines and guns | • MEK (methyl ethyl ketone) |
| • Require minimal labor | Inks from printing machines | • Acetone |
| Provide a fast ROI | Inks from decorating machines | • Lacquer thinner (solvent blend) |
| • Are safe and reliable | • Degreasing of machined parts | • Mineral spirits |
| Clean up easily with non-stick lining and Stilbags | • Wash-up fiberglass from molds | • Naphtha |
| • Have a proven track record | • And many, many more | • Toluene |
| Provide consistent quality | | • Xylene |
| • Are made in the U.S.A. | | Esters (primarily ethyl and butyl acetate) MIBK (methyl isobutyl ketone) Alcohols Replacement solvents and many, many more |

The Process





Results

LS Series solvent recycling equipment can provide many years of safe, simple and efficient daily operation ... with little operator attendance. When properly installed, LS equipment satisfies the most stringent safety standards for on-site solvent recycling.

LS equipment returns a nearly pure, completely reusable product, provides a high recovery yield, and allows the user to control the distillation schedule.

Utilizing thermal distillation, LS Series solvent recyclers return waste industrial solvents to a 99+% pure, reusable condition. Finish Thompson's solvent recyclers are batch type in 5, 15 or 55 gallon capacities. All units distill solvents, are explosion proof, and are vacuum capable. With vacuum assistance, recyclers can process solvents with boiling points up to 500°F.

LS Series equipment requires minimal operator involvement. Once set up and started, the units can operate virtually unattended until the process is complete. A full line of accessories is offered to enable process automation from fill to finish. A patented heater design eliminates the need for heat transfer fluids and utilizes electricity more efficiently.

The Little Cooler provides a convenient cooling water source for electrically heated LS Series solvent distillation systems, eliminating the need for a tap water source. Self-contained and weatherproof, the Little Cooler is designed for use with solvents with boiling points above 150°F (65.5°C).

Depending upon solvent volume, an LS Recycler can pay for itself in a matter of months. Contact FTI Sales for the payback formula.

www.finishthompson.com

Residue is removed from the boiling

chamber at process completion and disposed of according to local regulations.

Sequence of operation:

• The operator inserts a standard Stilbag into the boiling chamber, which is lined with a non-stick coating. Solvent is poured or pumped into the chamber. (A Stilpan may be used instead of the Stilbag.)

2. The boiling chamber lid is secured and power to the unit is activated. Heat is transferred from the encapsulated heater through the conductive walls and bottom of the chamber and into the solvent.

3. As the solvent boils, vapors form and pass through the vapor tube into a water-cooled condenser.

4. The vapors are cooled and return to a liquid state. This clean, clear liquid gravity flows into a receiving drum (5-gallon pail on LSIRE). The contaminating substances remain behind in the boiling chamber.

5. A visual check confirms that the distillate flow has ended and the unit is shut off for cooling. After cooling, the residue contained in the boiling chamber is removed via Stilbag or Stilpan and disposed of according to local regulations.

Safety & Design Features

Installation Guidelines:

- Recycler must be located in an area with only explosion proof electrical devices present and with electrically interlocked floor ventilation.
- All containers must be grounded.
- The installation must be approved by an accredited inspector prior to operation.
- A detailed manual and safety instructions accompany each recycler.



Lifetime Heater Warranty

www.finishthompson.com

LS55E with JetVac

The LS55E processes up to twenty 55-gallon drums of contaminated solvent a week at an average rate of 55 gallons per 6-8 hours. FTI's exclusive vacuum attachment allows recovery of solvents with boiling points up to 500°F. The JetVac option is available for all models.

JetVac Operation - FTI's exclusive JetVac technology is the most reliable way to create high levels of vacuum with virtually no maintenance and very low operating costs.Vacuum levels as high as -28 hg can be reached enabling high boiling point solvents to be safely recovered.

How does the JetVac work? A stainless steel reservoir is initially filled with a small amount of clean solvent during the set up process. A small stainless steel vertical pump is immersed in the clean solvent and is powered by an explosion-proof electric motor. Clean solvent is drawn into the pump and forced through the vacuum generator tube. Air from the distillation tank and piping is removed, lowering the pressure in the system, and allowing the solvent in the distillation tank to boil at a lower temperature. When the solvent begins to boil, clean, distilled solvent flows into the JetVac reservoir and is gravity fed into a collection drum.

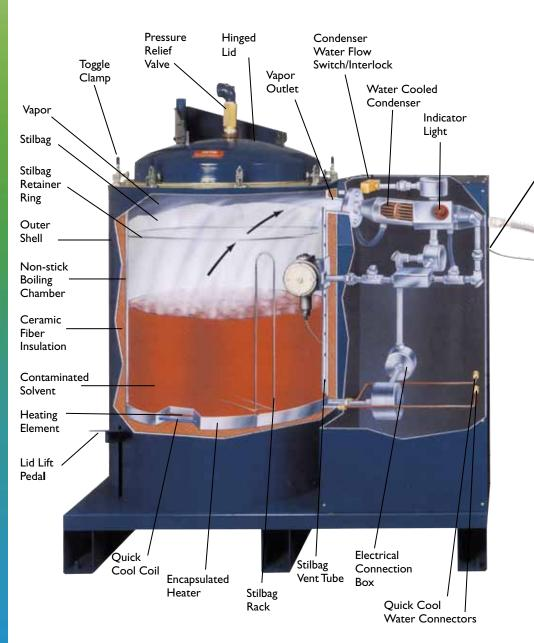
- Heater Element Patented encapsulated heating element in chamber bottom ensures even distribution of heat throug out the chamber. NO inefficient hot oil immersion heating needed.
- Lifetime Warranty All LS Series heater elements carry lifetime warranty.
- Residue Removal Residue is contained inside a disposa Stilbag liner for quick removal from the boiling chamber. Ar optional Stilpan is available. The distillation chamber has a n stick coating for cleaning ease.

Quick Cooling Coil – Enables fast cool-down of dist tion chamber between operations.

- Push/Pull Light Indicator A lighted indicator disp on-off mode.
- Solid State Design Insures reliability and accuracy.

Ground Terminal Block

 Construction - Finish Thompson Solvent Recyclers are b to Class I, Division I, Group D (NEMA 7) standards of the





| ent Igh | | National Electrical Code. Explosion-proof components are UL listed. All LS units are CSA approved (except LSJRE JetVac). |
|------------------|---|---|
| ; is | • | Insulation - Lid and distillation tank are fully insulated with ceramic fiber for heat retention and efficient distillation. |
| y a able n | | Vacuum – All LS Series units can accept an FTI JetVac attachment to allow processing solvents with boiling points up to 500°F. |
| non- tilla- | • | Flow Switch/Interlock – The distillation unit operates ONLY when sufficient volume of cooling water is present. Interruption of water terminates power to heater: |
| olays | • | Dual Thermostat – Two thermostat controls are provided so the unit temperature does not exceed the recommenda- tion for heater temperature in a Class I, Division I, Group D environment. |
| built | • | Adjustable Temperature Controller – Allows setting |

JetVac Pump Motor On-Off Switch Cooling Coils Stainless Steel Reservoir Tank JetVac Pump Vacuum Actuator

variable temperatures.

- All Finish Thompson manufacturing processes strictly adhere to ISO 9001 guidelines to ensure consistent quality and delivery commitments. Each system is thoroughly tested prior to shipment.
- FTI's heater design eliminates the need for heat transfer fluids and utilizes electricity more efficiently resulting in a lower cost per recovered gallon of solvent.
- Multiple coats of industrial grade, nonstick coating are applied to the interior of the distillation tank to ensure easy cleaning. When combined with our Stilbag liners, they are the easiest to clean systems on the market!
- All LS units are CSA approved.*
- LS Series distillation systems carry a full 3-year warranty with a lifetime warranty on the heater.
- Finish Thompson solvent recyclers are used by thousands of customers worldwide
- FTI has a toll-free technical support hot line to answer any questions for the life of the equipment.

* LSJRE JetVacs are not CSA approved.

Models









LSIRE Features:

- Designed for low solvent volume
- Non-stick coating on boiling cham-
- ber for cleaning ease
- 5-gallon capacity
- Requires little space
- Clean distillate gravity feeds to a 5-gallon pail
- Variable temperature controller
- One-switch operation
- Easy to install
- Little maintenance

JRE JetVac Features:

distillation

- Fully grounded

- Retrofittable to all LSIR units

- Easy to read vacuum gauge

- Allows atmospheric or vacuum

- Adjustable to 28'' mercury vacuum

Process Rate 3-5 gals/shift Solvent Boiling Range 100 – 320°F **Utility Requirements:** Electricity 240V/IPH/50-60Hz.

LSJRE Specifications:

| | 2101/111/00 00112, | |
|------------------|--------------------|--|
| | 4 amps | |
| Condensing Water | I/8 – I/4 gpm | |
| Dimensions: | | |
| Length | 29" | |
| Depth | 24" | |
| Height | 19" | |
| Weight | 165 lbs. | |

| LSJRE JetVac - Vacuum Attachment | | |
|----------------------------------|-------------------------|--|
| Process Rate | 3 – 5 gals/shift | |
| Solvent Boiling Range | 200– 500°F | |
| Utility Requirements: | | |
| Electricity | 240V/1PH/60Hz, 1.7 amps | |
| Cooling Water | 1/4 - 1/2 gallon | |
| Dimensions: | | |
| Length | 12" | |
| Depth | 20" | |
| Height | 17" | |
| Weight | 80 lbs. | |

| Little Cooler Specifications: Utility Requirements | |
|---|----------|
| | |
| Dimensions | · |
| Length | 31" |
| Depth | 22" |
| Height | 22" |
| Weight | 186 lbs. |

| LSI5E Specifications: | |
|------------------------------|-------------------------------|
| Process Rate | l 5 gals/shift |
| Solvent Boiling Range | 100 – 320°F |
| Utility Requirements: | |
| Electricity | 240V/1PH/50-60Hz, 7.5 amps |
| Condensing Water | I/2 gpm |
| Quick Cool Water* | I – 3 gpm |
| Dimensions: | |
| Length | 51" |
| Depth | 27" |
| Height | 42" |
| Weight | 425 lbs. |









LSI5IIE Features:

- Vapor temperature gauge monitors
- solvent vapor temperatures - Lid view glass to monitor distillation
- process
- Heat ''on'' indicator light
- voltage DC controls
- Non-stick coating on boiling cham-
- ber for cleaning ease

LS55E Features:

- Rugged construction
- - chamber
- pedal
- Skid mounted
- Easy to install
- Simple to operate
- Minimal maintenance

LS55IIE Features:

- pedal
- Automated cycle completion
- Automatic water valves control water supply to condenser - Vapor temperature gauge monitors
- solvent vapor temperatures - Lid view glass to observe process
- Heat ''on'' indicator light
- Electrical surge protection and low voltage DC controls
- Non-stick coating on boiling chamber for cleaning ease
- LSI5E/LS55E JetVac Features:
- Rugged construction - Allows vacuum or atmospheric distillation
- mercury vacuum
- Condensed solvent is gravity-fed from the vacuum unit to a 15 or 55 gallon drum
- Easy to read vacuum gauge
- Fully grounded
- Retrofits to existing installations

*Used for 1/2-1 hour to cool distillation tank at cycle completion (optional use).

*Used for 1/2-1 hour to cool distillation tank at cycle completion (optional use).

Little Cooler - a self-contained water/

glycol recirculation system designed to provide a closed loop water supply to the condenser. For use with LSIRE, LS15/55E and LS15II/55IIE models:

- Corrosion-resistant water/glycol reservoir
- High capacity recirculation pump with motor
- Integral radiator with fan and motor
- Weatherproof enclosure

LSI5E Features:

- Rugged construction
- 15-gallon capacity
- Non-stick coating on boiling chamber for cleaning ease
- Condensed solvent gravity feeds to a 15-gallon drum
- Skid mounted
- Easy to install
- Simple to operate
- Minimal maintenance

| Little Cooler Specifications: | |
|-------------------------------|---------------|
| Utility Requireme | ents |
| Electricity | 240V/IPH/60 H |
| | 5.5 amps |

| Dimensions | |
|------------|---------|
| Length | 31" |
| Depth | 22" |
| Height | 22" |
| | 10/ 16- |

| Height | 19 |
|--------|-----|
| Weight | 165 |
| | |

| vveignit | 105 lbs. | |
|-----------------------------|-------------------------|--|
| | | |
| | | |
| LSJRE JetVac - Vacu | um Attachment | |
| Process Rate | 3 – 5 gals/shift | |
| Solvent Boiling Range | 200– 500°F | |
| Utility Requirements | : | |
| Electricity | 240V/1PH/60Hz, 1.7 amps | |
| Cooling Water | 1/4 - 1/2 gallon | |
| Dimensions: | | |
| | | |

- Automated cycle completion
- Automatic water valves control
- water supply to condenser

- Electrical surge protection and low

- Non-stick coating for cleaning ease - Large 55-gallon capacity boiling

- Swing-hinged lid and lid lift foot

- Swing-hinged lid and lid lift foot

- JetVac pump is adjustable to 28"

| LSI5IIE Specifications: | | |
|-------------------------|-------------------------------|--|
| Process Rate | l 5 gals/shift | |
| Solvent Boiling Range | 100 – 320°F | |
| Utility Requirements: | | |
| Electricity | 240V/1PH/50-60Hz, 7.5 amps | |
| Condensing Water | I/2 gpm | |
| Quick Cool Water* | I – 3 gpm | |
| Dimensions: | | |
| Length | 51" | |
| Depth | 27" | |
| Height | 42" | |
| Weight | 565 lbs. | |

| LS55E Specifications: | | |
|-----------------------|------------------------------|--|
| Process Rate | 55 gals/shift | |
| Solvent Boiling Range | 100 – 320°F | |
| Utility Requirements: | | |
| Electricity | 240V/1PH/50-60Hz, 30 amps | |
| Condensing Water | I I/2 gpm | |
| Quick Cool Water* | 2-5 gpm | |
| Dimensions: | | |
| Length | 56" | |
| Depth | 34" | |
| Height | 65" | |
| Weight | 961 lbs. | |

| LS55IIE Specifications: | | |
|-------------------------|------------------------------|--|
| Process Rate | 55 gals/shift | |
| Solvent Boiling Range | 100 – 320°F | |
| Utility Requirements: | | |
| Electricity | 240V/1PH/50-60Hz, 30 amps | |
| Condensing Water | I I/2 gpm | |
| Quick Cool Water* | 2-5 gpm | |
| Dimensions: | | |
| Length | 56" | |
| Depth | 34" | |
| Height | 65" | |
| Weight | 1020 lbs. | |

| LS JetVac - Vacuum Attachments | | |
|--------------------------------|-----------------------|--------------------|
| | LS15E & 15IIE JV | LS55E & 55IIEJV |
| Process Rate | 15 gal/shift | 55 gal/shift |
| Solvent Boiling Range | 200– 500°F | |
| Utility Requirements: | | |
| Electricity | 240V/1PH/60Hz; 3 amps | |
| Cooling Water | 1/4 - 1/2 gallon | |
| Dimensions: | | |
| Length | 22" | 22" |
| Depth | 25" | 25" |
| Height | 48" | 48" |
| Weight | 325 lbs. | 335 lbs. |

| SOLVENT RECOVERY APPLICATION QUESTIONNAIRE | | | |
|--|--|--|--|
| Company: | | | |
| Contact: | | | |
| Mail Address: | | | |
| Street Address (shipping): | | | |
| Phone: | Fax: | | |
| Email: | Web site: | | |
| 1. What terms of as bound on as bound bland? | | | |
| 1. What type of solvent or solvent blend? If a blend (mixed) what are the ratios? | | | |
| | | | |
| 2. What is the solvent boiling point? °F °C (circle one) Greater than 300°F requires vacuum attachment. | | | |
| 3. What is the contaminant? | | | |
| 4. What volume is the waste stream? Gallons/week to be reclaimed What is the present method of disposal? | | | |
| 5. What process generates the waste solvent? | | | |
| 6. What will be the end use of reclaimed solvent? | | | |
| 7. Is the solvent and/or contaminant extremely toxic? If yes, please comment | | | |
| 8. Is there water mixed in with the material? | How much? | | |
| 9. What is an acceptable recovery rate? | | | |
| 10. Is there any purity required? | Key for high priced or specialized solvents! | | |
| 11. Installation Requirements: | Explosion proof NEC Class 1, Division 1, Group D | | |
| Voltage/Phase | • NFPA Guidelines: #77 Static, #91 Exhaust, #30 Flammable Liquid | | |
| Access to H ₂ O hook up | | | |
| Indoor / outdoor installation | | | |
| | | | |
| Cut out form and fax or mail to Finish Thompson Inc. | | | |
| FINISH THOMPSON INC. 921 Greengarden Road • Erie, PA 16501-1591 U.S.A. Ph 814-455-4478 • Fax 814-455-8518 Email fti@finishthompson.com • www.finishthompson.com | | | |